



TV-4 rated. 2a 3A/5A power relays

ک 🖭 🐼 دو LA RELAYS (ALA)

FEATURES

1.2 Form A slim type $24(L) \times 12(W) \times 25(H)$ mm .945(L)×.472(W)×.984(H) inch 2. 3A type and 5A TV type 3A type: Contact reliability and break performance best suited for protecting and switching speakers. 5A TV type: Tough against inrush current and optimal for turning on and off the power supply. Rated TV-4 (UL, CSA).

3. High insulation resistance

• Creepage distance and clearances between contact and coil: Min. 6 mm .236 inch (In compliance with IEC65)

 Surge withstand voltage between contact and coil: 10,000 V

4. High noise immunity realized by the card separation structure between contact and coil

5. Conforms to the various safety standards

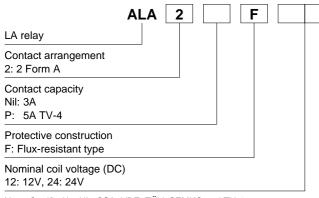
• UL, CSA, VDE, TÜV, SEMKO approved

TYPICAL APPLICATIONS

- Audio devices
- Monitor
- Automatic vending machine

RoHS compliant

ORDERING INFORMATION



Note: Certified by UL, CSA, VDE, TÜV, SEMKO and TV-4

TYPES

Contact arrangement	Coil voltage	Part No.				
Contact arrangement	Convoltage	3A type	5A TV type (TV-4)			
2 Form A	12V DC	ALA2F12	ALA2PF12			
2 FOITH A	24V DC	ALA2F24	ALA2PF24			

Standard packing Carton: 100 pcs. Case: 500 pcs. Note: 4.5V, 5V, 9V and 18V DC types are also available. Please consult us for details.

RATING 1. Coil data

Nominal coil voltage	Pick-up voltage (at 20°C 68°F)	Drop-out voltage (at 20°C 68°F)	Nominal operating current [±10%] (at 20°C 68°F)	Coil resistance [±10%] (at 20°C 68°F)	Nominal operating power	Max. applied voltage (at 20°C 68°F)	
12V DC	75%V or less of	5%V or more of	44.2mA	272Ω	530mW	15.6V DC	
24V DC	nominal voltage (Initial)	nominal voltage (Initial)	22.1mA	1,087Ω	5301100	31.2V DC	

	14		Specifications						
Characteristics		Item	3A type	5A TV type (TV-4)					
	Arrangement		2 Form A						
Contact	Contact resistance (I	nitial)	Max. 50 mΩ (By voltage drop 6V DC 1A)	Max. 100 m Ω (By voltage drop 6V DC 1A)					
	Contact material		Gold-clad, AgNi type	AgSnO ₂ type					
Rating	Nominal switching ca	pacity (resistive load)	3A 125V AC	5A 277V AC					
	Max. switching power	r (resistive load)	625VA	1,385VA					
	Max. switching voltage	e	125V AC	277V AC					
	Max. switching current	nt	5A (AC)						
	Min. switching capaci	ity*1	100mA 5V DC						
Electrical characteristics	Insulation resistance (Initial)		Min. 1,000M Ω (at 500V DC) Measurement at same location as "Breakdown voltage" section.						
		Between contact sets	1,000 Vrms for 1 min. (Detection current: 10 mA)						
	Breakdown voltage (Initial)	Between open contacts	1,000 Vrms for 1 min. (Detection current: 10 mA)						
	(initial)	Between contact and coil	4,000 Vrms for 1 min. (Detection current: 10 mA)						
	Temperature rise (co	il)	Max. 45°C 113°F (with nominal coil voltage and at 3 A contact carrying current, at 70°C 158°F)	Max. 45°C 113°F (with nominal coil voltage and at 5 A contac carrying current, at 70°C 158°F)					
	Surge breakdown vo (Between contact and		10,000 V						
	Operate time (at nom	ninal voltage) (at 20°C 68°F)	Max. 15 ms (excluding	contact bounce time.)					
	Release time (at nom	ninal voltage) (at 20°C 68°F)	Max. 15 ms (excluding contact bounce time) (With diode)						
	Shock resistance	Functional	200 m/s ² (Half-wave pulse of sine wave: 11 ms; detection time: 10µs.)						
Mechanical	SHOCK TESISLATICE	Destructive	1,000 m/s ² (Half-wave pulse of sine wave: 6 ms.)						
characteristics	Vibration resistance	Functional	10 to 55 Hz at double amplitude of 1.5 mm (Detection time: 10µs.)						
	VIDIALION TESISLANCE	Destructive	10 to 55 Hz at double amplitude of 1.5 mm						
Expected life	Mechanical		Min. 10 ⁶ (at 180 times/min.)						
Lypected life	Electrical (at 20 times	s/min.)	Min. 5×10 ⁴ (ON: OFF=1.5s: 1.5s) (at nominal switching capacity)						
Conditions	Conditions for operat	ion, transport and storage*3	Ambient temperature: -40°C to +70°C -40°F to +158°F, Humidity: 5 to 85% R.H. (Not freezing and condensing at low temperature), Air pressure: 86 to 106kPa						
	Max. operating speed	t l	20 times/min. (at nominal switching capacity)						
Unit weight			Approx. 13 g .46 oz						

Notes: *1. This value can change due to the switching frequency, environmental conditions, and desired reliability level, therefore it is recommended to check this with the actual load.

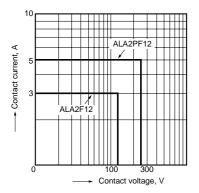
*2. Wave is standard shock voltage of ±1.2×50μs according to JEC-212-1981
*3. The upper limit of the ambient temperature is the maximum temperature that can satisfy the coil temperature rise value. Refer to Usage, transport and storage conditions in NOTES.

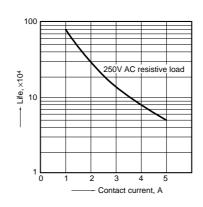
REFERENCE DATA

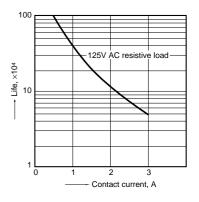
1. Max. switching power (AC resistive load)

2-(1). Life curve (250 V AC resistive load)

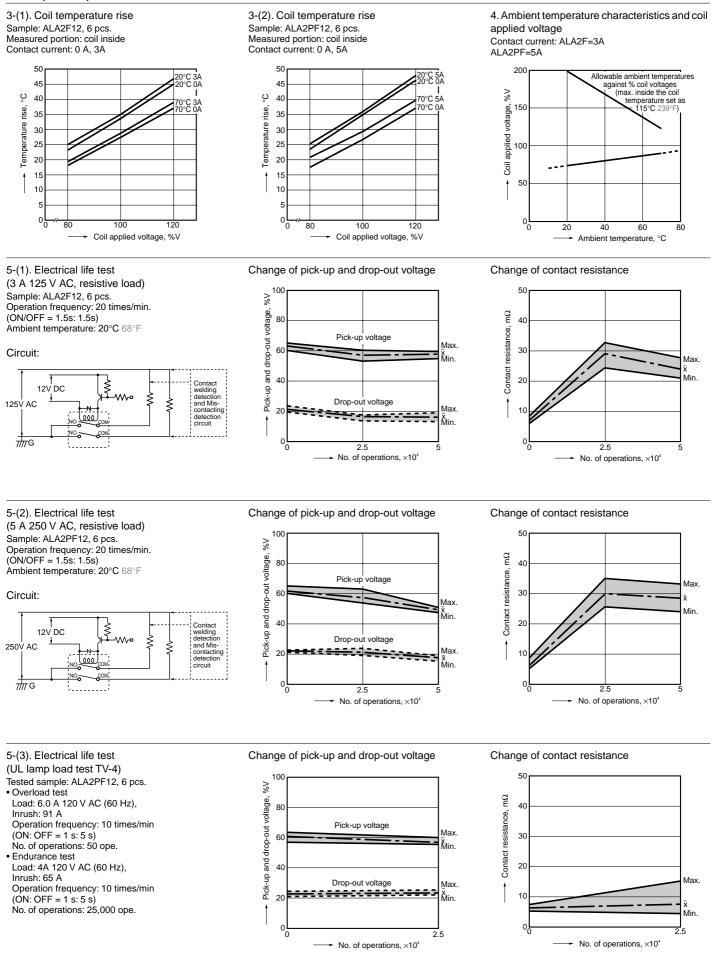
2-(2). Life curve (125 V AC resistive load)







LA (ALA)



LA (ALA)

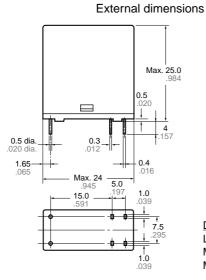
4-1.3 dia. 4-.051 dia

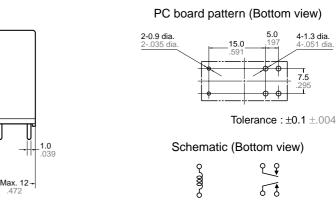
7.5

DIMENSIONS (mm inch)



CAD Data





Dimension: Less than 1mm .039inch: Min. 1mm .039inch less than 3mm .118 inch: $\pm 0.2 \pm .008$ Min. 3mm .118 inch:

The CAD data of the products with a CAD Data mark can be downloaded from: http://industrial.panasonic.com/ac/e/

General tolerance $\pm 0.1 \pm .004$

$\pm 0.3 \pm .012$

SAFETY STANDARDS

Item	UL/C-UL (Recognized) CS		CSA (Certified)		VDE (Certified)		TV rating (UL/CSA)		TÜV (Certified)		SEMKO (Certified)	
	File No.	Contact rating	File No.	Contact rating	File No.	Contact rating	File No.	Rating	File No.	Rating	File No.	Contact rating	
Standard	E43149	3A 125V AC 3A 30V DC 5A 50V DC	LR26550 etc.	3A 125V AC 3A 30V DC 5A 50V DC	40012000	3A 125V AC (cos <i>φ</i> =1.0) 3A 30V DC (0ms)	-	_		3A 125V AC (cos <i>φ</i> =1.0) 3A 30V DC (0ms)	817139	3A 125V AC 3A 30V DC	
High capacity	E43149	5A 277V AC 5A 30V DC	LR26550 etc.	5A 277V AC 5A 30V DC		5A 250V AC (cosφ=1.0) 5A 30V DC (0ms)	UL E43149 CSA LR26550	TV-4		5A 250V AC (cosφ=1.0) 5A 30V DC (0ms)	817139	4/65A 250V AC	

For Cautions for Use.