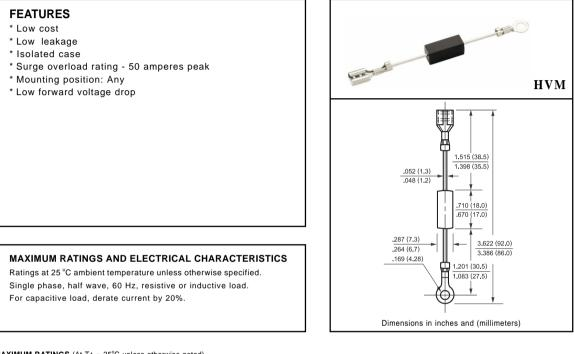


HIGH VOLTAGE ASSEMBLIED RECTIFIER

VOLTAGE RANGE 5000 to 16000 Volts CURRENT 0.35 Amperes



MAXIMUM RATINGS	(At TA = 25°C unless otherwise noted)
-----------------	---------------------------------------

RATINGS	SYMBOL	HVM5	HVM8	HVM10	HVM12	HVM14	HVM15	HVM16	UNITS
Maximum Recurrent Peak Reverse Voltage	Vrrm	5	8	10	12	14	15	16	K Volts
Maximum RMS Voltage	Vrms	3.5	5.6	7.0	8.4	9.8	10.5	11.2	K Volts
Maximum DC Blocking Voltage	VDC	5	8	10	12	14	15	16	K Volts
Maximum Average Forward Rectified Current at TA = 50° C	lo	350							mAmps
Peak Forward Surge Current 8.3 ms single half sine-wave superimposed on rated load (JEDEC method)	IFSM	50							Amps
Operating and Storage Temperature Range	TJ,TSTG	-20 to + 135							٥C

ELECTRICAL CHARACTERISTICS (At TA = 25°C unless otherwise noted)

CHARACTERISTICS	SYMBOL	HVM5	HVM8	HVM10	HVM12	HVM14	HVM15	HVM16	UNITS
Maximum Instantaneous Forward Voltage at 0.35A DC	VF	8.0	14.0			14.0			Volts
Maximum DC Reverse Current at Rated DC Blocking Voltage	lr	5.0						uAmps	

NOTES:1. Enough heat sink must be considered in application.

2. Operating and Storage Temperature : -20°C to +135°C

3. Suffix " L " for Wire type.

RATING AND CHARACTERISTIC CURVES (HVM5 THRU HVM16)

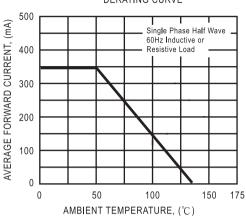


FIG. 1 - TYPICAL FORWARD CURRENT DERATING CURVE

FIG. 3 - TYPICAL REVERSE CHARACTERISTICS

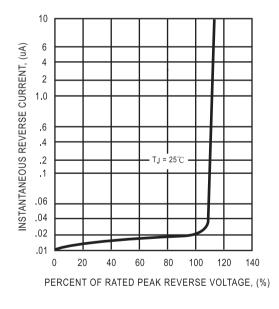


FIG. 2 - MAXIMUM NON-REPETITIVE FORWARD

